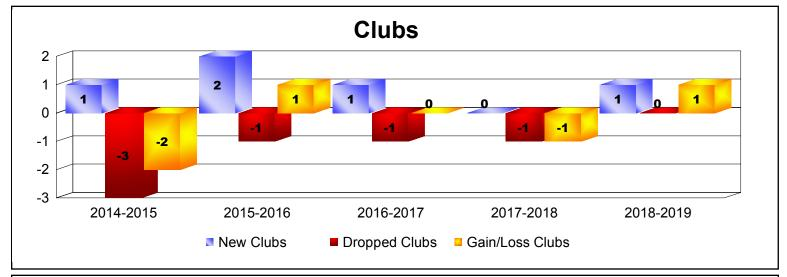
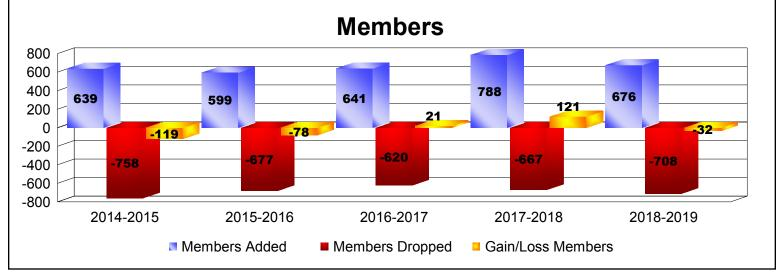
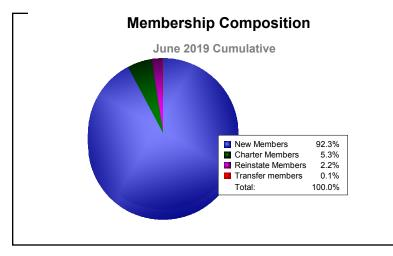
District 356 E

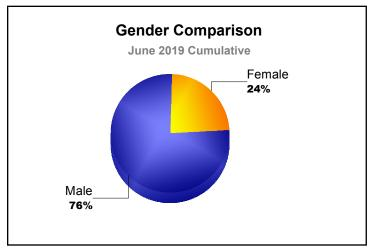
As of June 2019 Cumulative

Year	New Clubs	Dropped Clubs	Gain/ Loss Clubs	New Members	Charter Members	Reinstate Members	Transfer Members	Total Member Added	Total Members Dropped	Gain/ Loss Members
2014-2015	1	-3	-2	598	29	12	0	639	-758	-119
2015-2016	2	-1	1	493	69	30	7	599	-677	-78
2016-2017	1	-1	0	587	30	22	2	641	-620	21
2017-2018	0	-1	-1	765	1	17	5	788	-667	121
2018-2019	1	0	1	624	36	15	1	676	-708	-32
Average	1	-1	0	613	33	19	3	669	-686	-17









MBR0065 Page 1 of 1 10/3/2019 3:09:49PM